RESULT ANALYSIS GRADUATING STUDENTS ACADEMIC YEAR 2019-2020



STUDENTS STATISTICS

08 UG Programmes with intake6001 UG Programme with intake3001 UG Programme with intake120NRI PIO Gulf15%TFWS05%Lateral at second year20%

20 PG Specialization with 18 intake each01 PG Specialization with 30 intake01 PG Specialization with 36 intake02 PG Specialization with 24 intake

Total Intake: 858

Total Intake: 474

Total Admitted: 850

Total Admitted: 458

For UG: Academic Year: 2016-17, and Lateral Entry Year: 2017-18 For PG: Academic Year: 2018-19

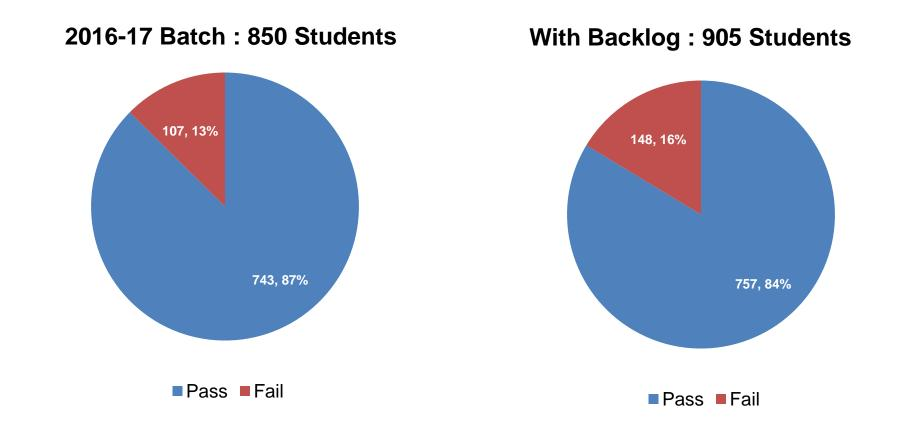


GRADUATING STUDENTS

Under Graduate (UG) (With Backlog)		Post Graduate (PG) (With Backlog)		
Total Appeared	905	Total Appeared	464	
Total Pass Out	757	Total Pass Out	401	
Percentage %	84 %	Percentage %	86 %	
Regular Batch	2016-17	Regular Batch	2018-19	
Total Admitted	850	Total Admitted	458	
Total Pass Out	743	Total Pass Out	397	
Percentage %	87 %	Percentage %	87 %	



UG : Institute





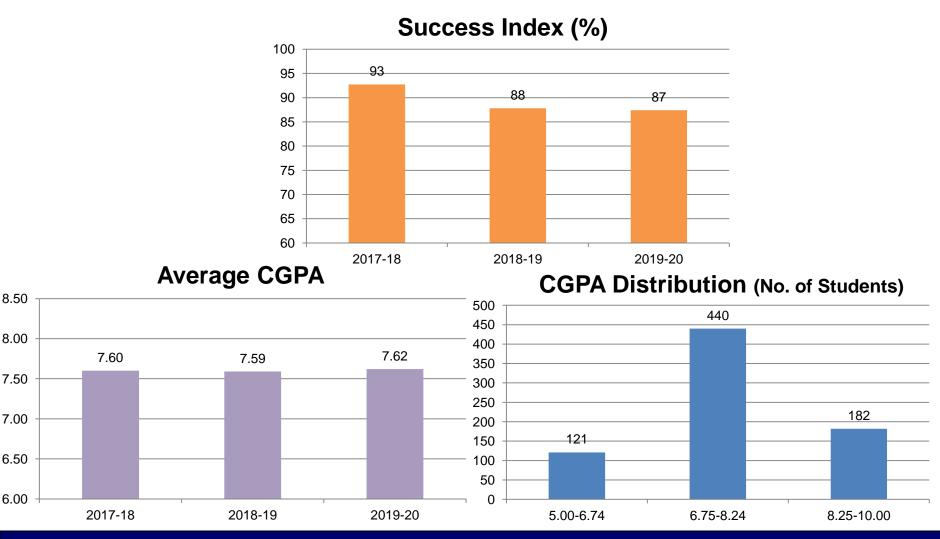
List of toppers who have qualified for the Institute Gold Medal

Under Graduate Result Spring 2019-20

Sr. No	PRN No.	Name of Students	Branch Name	CGPA
1	111601016	JAIN HARSH UMESH	Civil Engineering	9.53
2	111603050	PRABHUDESAI ARYA PARIND	Computer Engineering	9.84
3	111605038	5038 SAHASRABUDHE SHUBHAM SHRIKRISHNA Electrical Engineering		9.44
4	111607041 MANOLKAR ADITYA UDAY Electronics and Telecommunication Engineering		Electronics and Telecommunication Engineering	9.57
5	111608049	PATIL SHUBHAM SHANTARAM	Information Technology	
6	111609032	ABHIJITH SHARMA	Instrumentation and Control Engineering	9.21
7	111610050	HARIPRIYA R	Mechanical Engineering	9.35
8	111611014	JAGTAP SAEE MAHENDRA	Metallurgical Engineering	9.25
9	111614023	KHOT MAITREYEE SANJAY	Planning	9.39
10	111613048	PAWAR ANIKET ARVIND	Production Engineering (Sandwich)	9.09

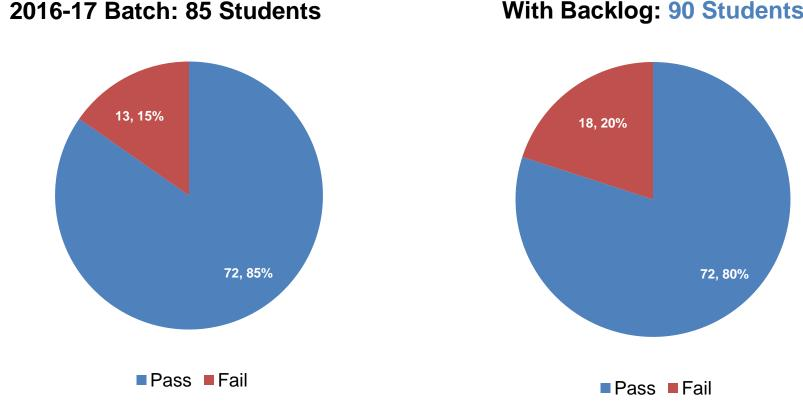


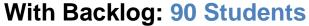
UG : Institute





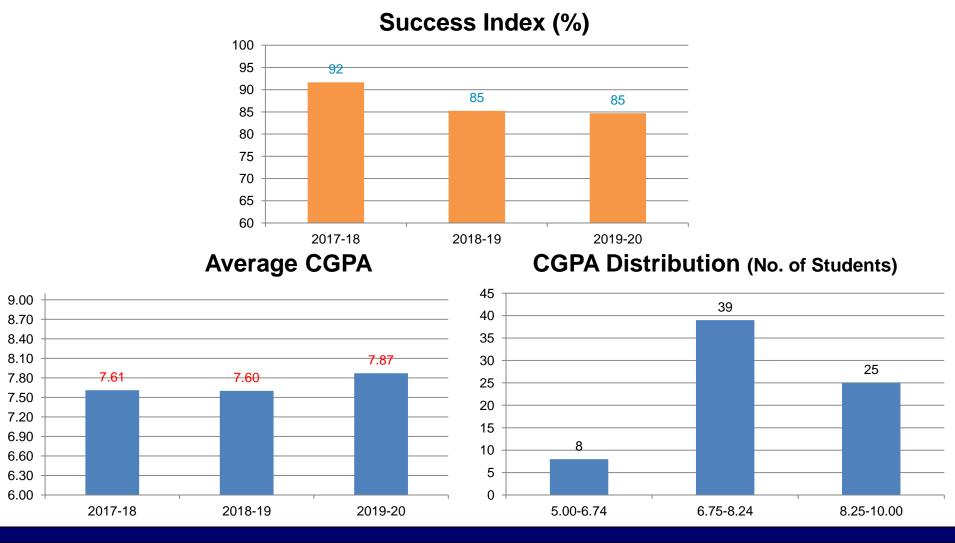
UG: Civil Engineering





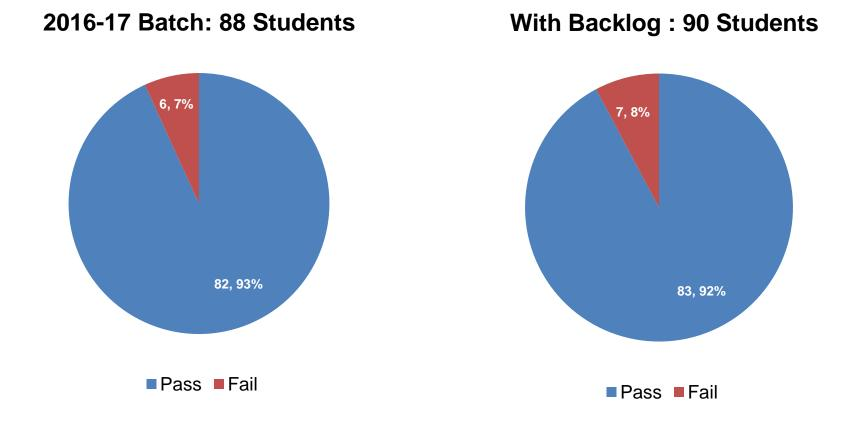


UG: Civil Engineering



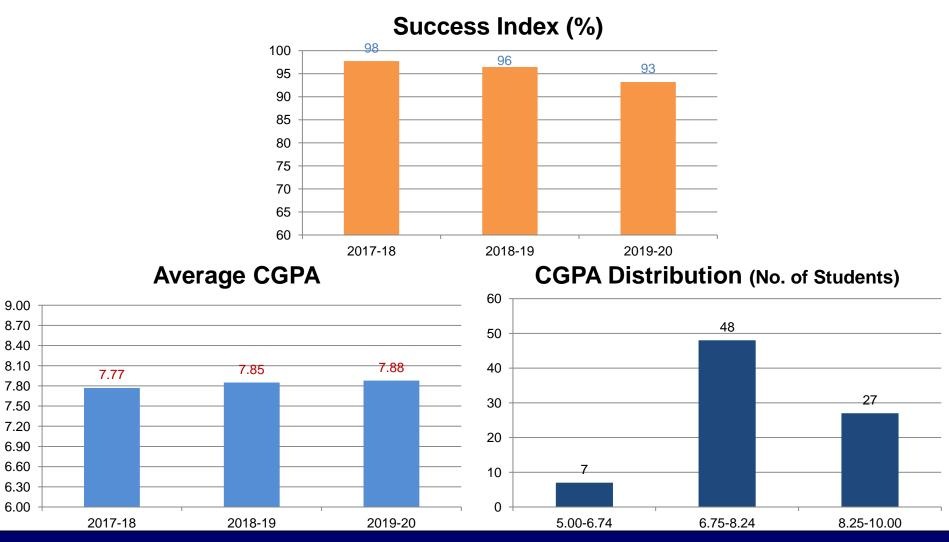


UG : Computer Engineering



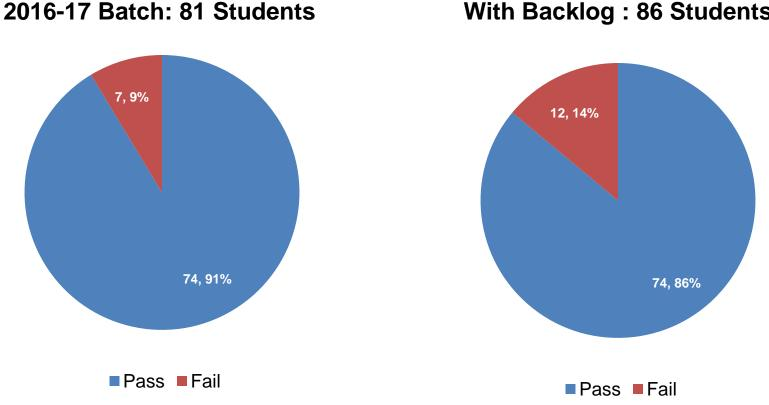


UG : Computer Engineering





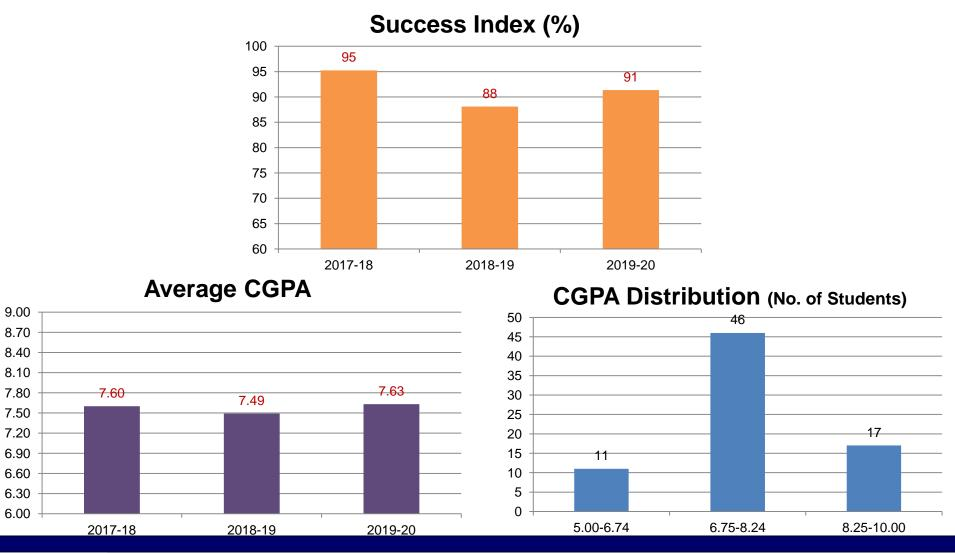
UG : Electrical Engineering



With Backlog : 86 Students

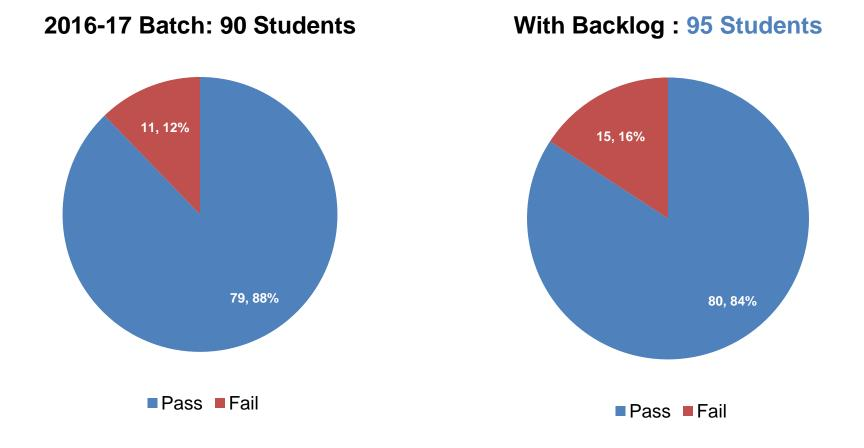


UG : Electrical Engineering





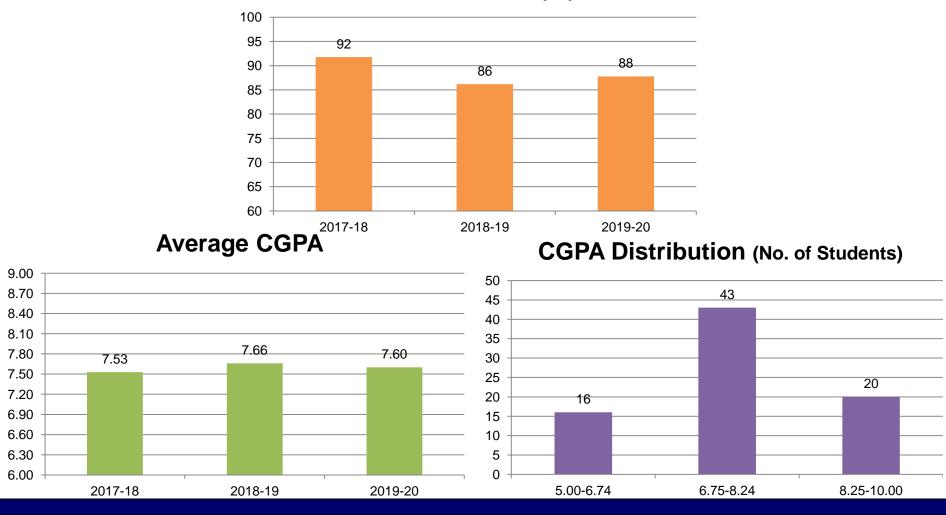
UG : Electronics and Telecommunication Engg.





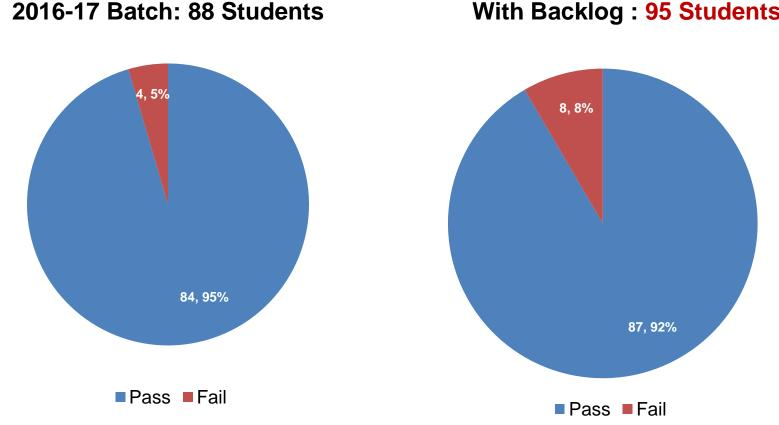
UG : Electronics and Telecommunication Engg.

Success Index (%)





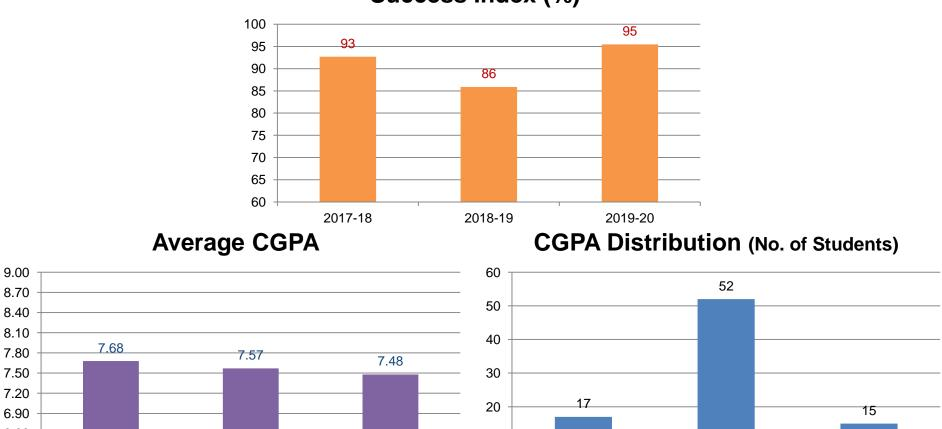
UG : Information Technology



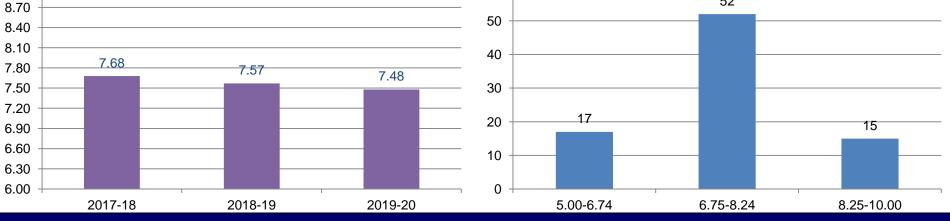




UG : Information Technology

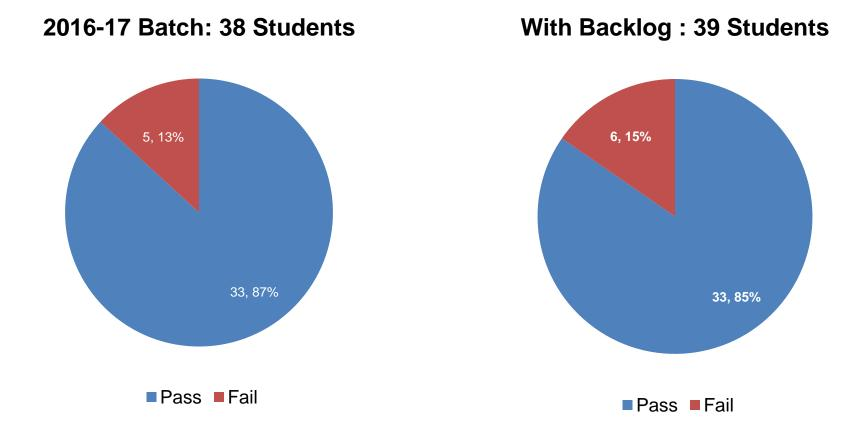


Success Index (%)



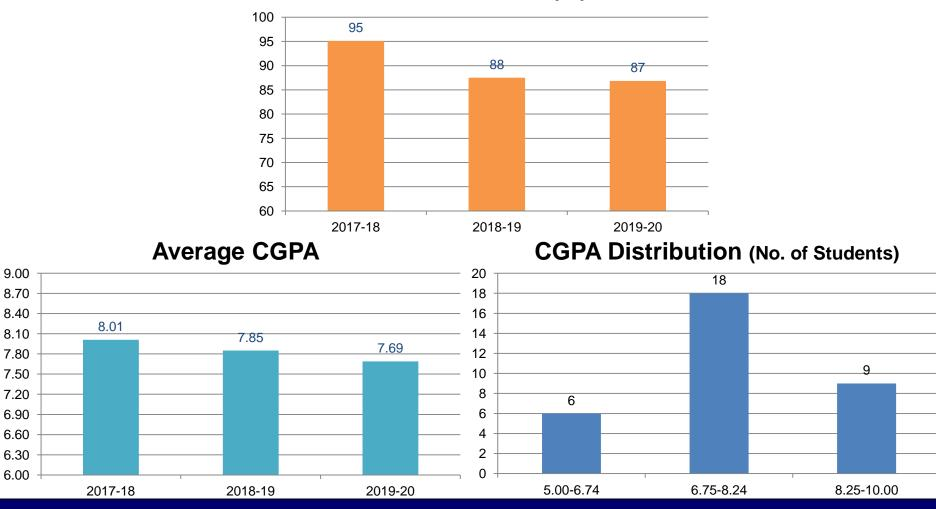


UG : Instrumentation and Control Engineering





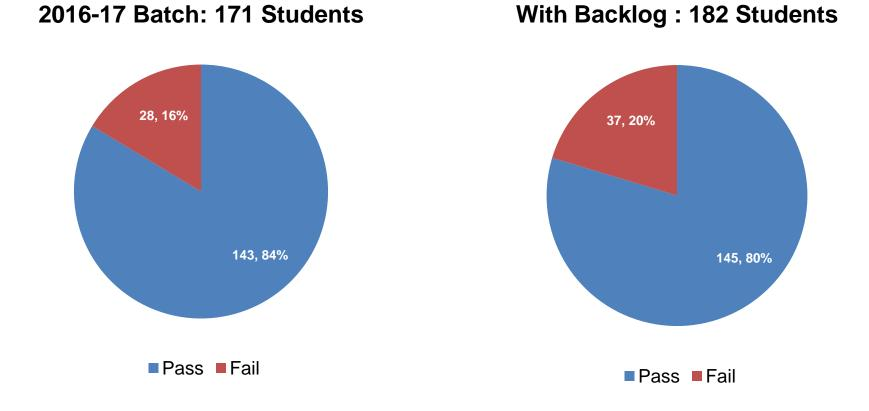
UG : Instrumentation and Control Engineering



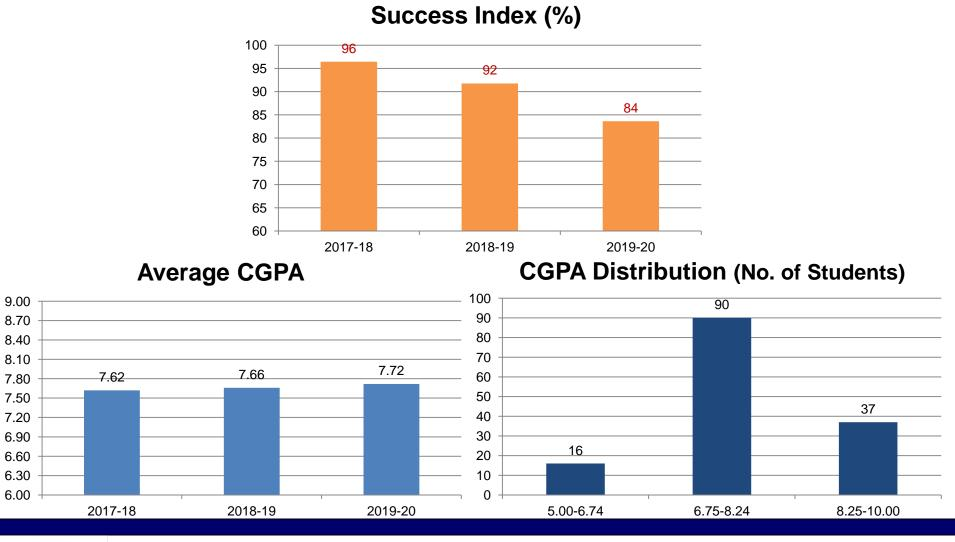
Success Index (%)



UG : Mechanical Engineering

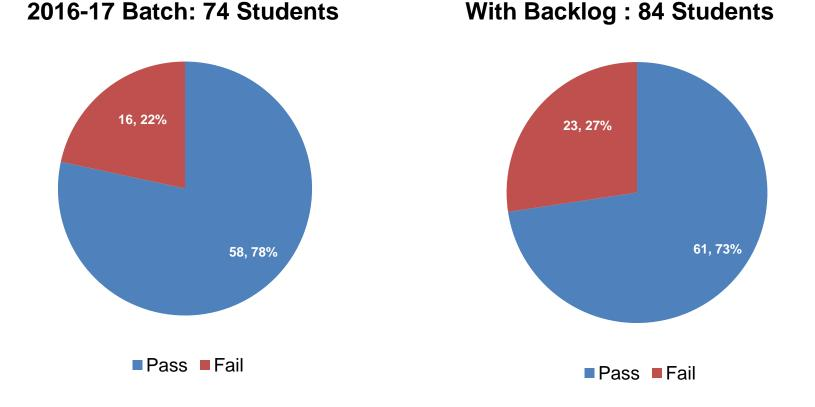


UG : Mechanical Engineering



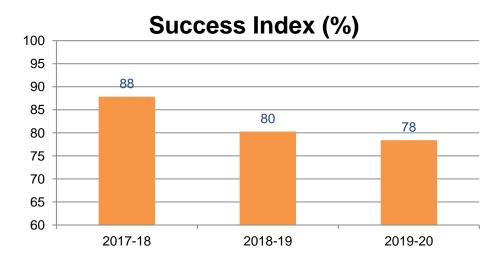
Four and the second sec

UG : Metallurgical Engineering



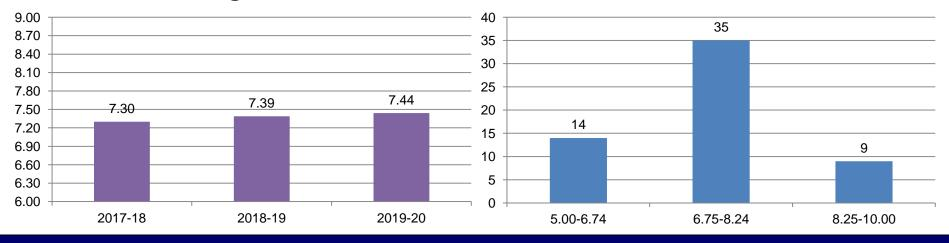


UG : Metallurgical Engineering



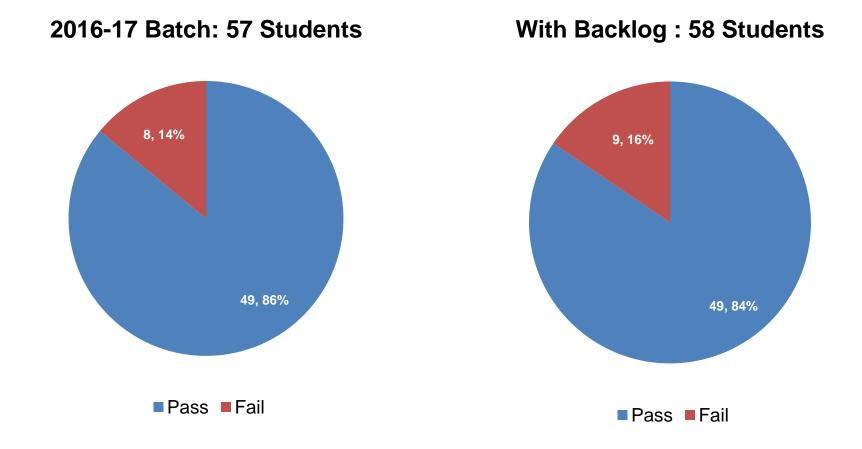
Average CGPA

CGPA Distribution (No. of Students)





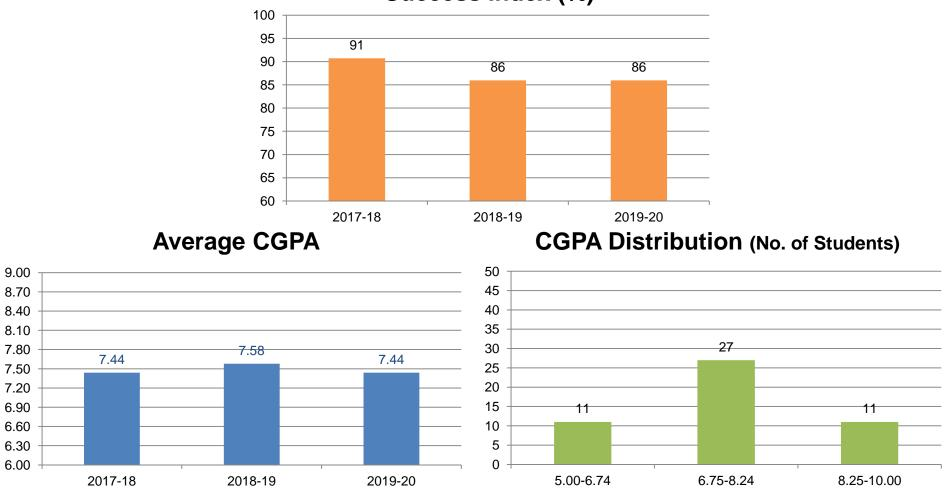
UG : Planning





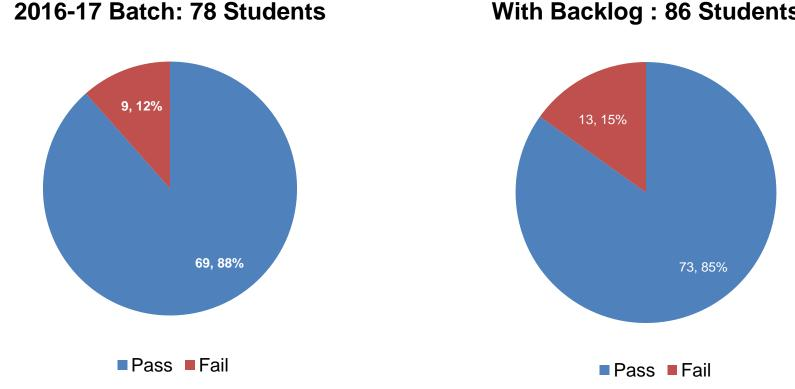
UG : Planning







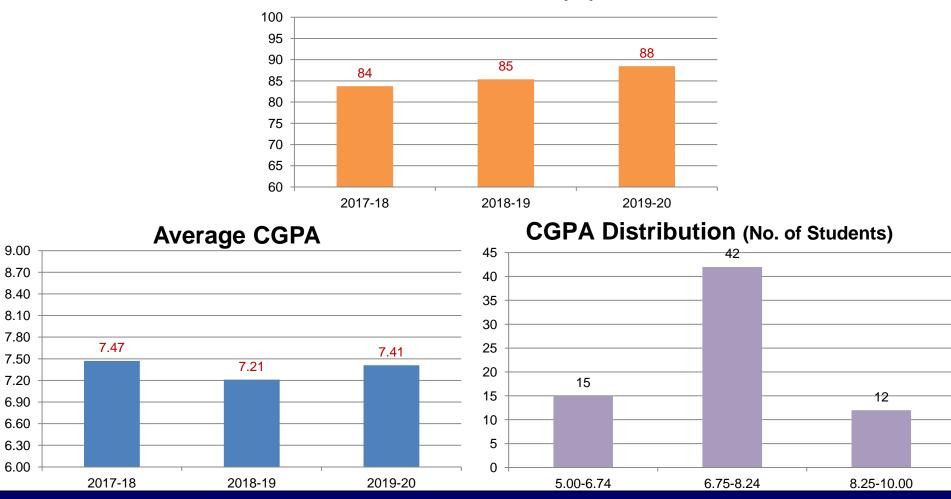
UG : Production Engineering (Sandwich)



With Backlog : 86 Students



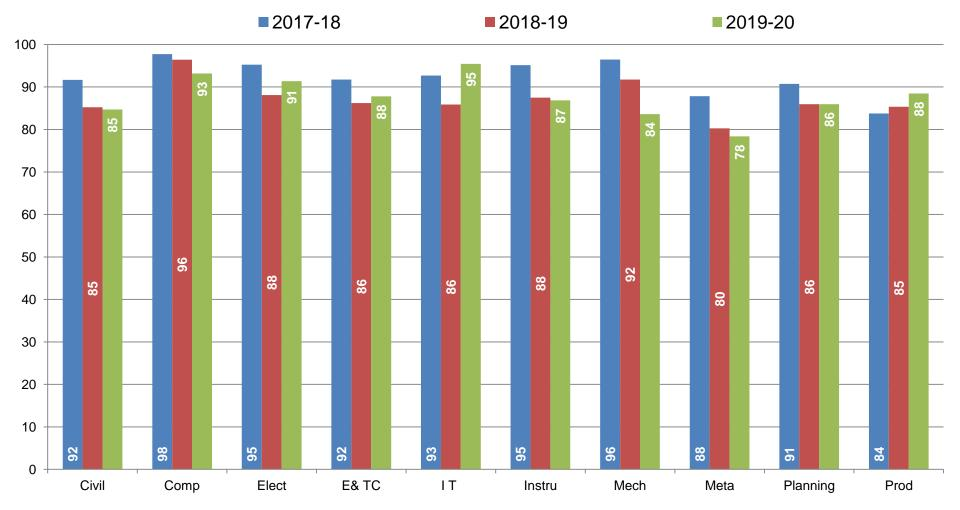
UG : Production Engineering (Sandwich)



Success Index (%)

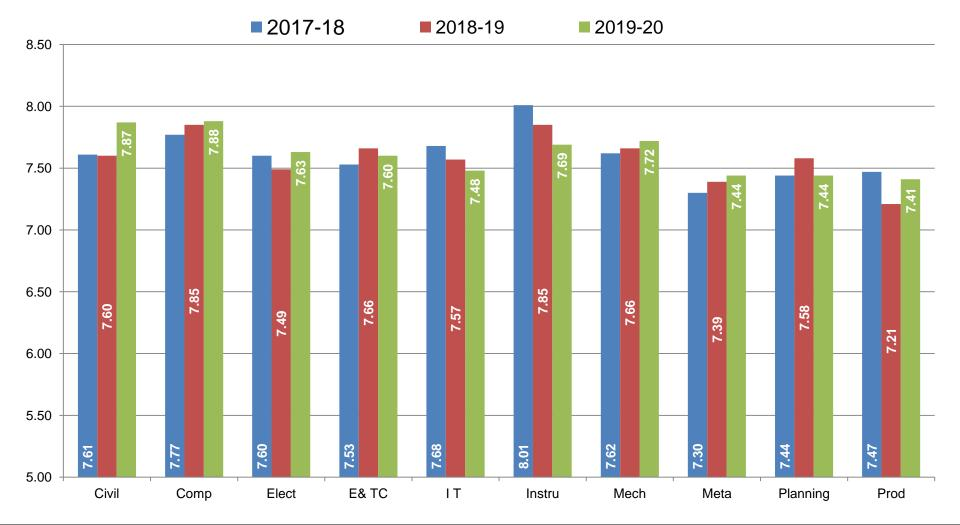


UG : Comparison of Success Index (%)





UG : Comparison of Average CGPA





P. G. SPECIALIZATION

Sr. No.	Branch Name-Specialization	Admitted	Pass out
1	Civil Engineering-Construction Management	18	11
2	Civil Engineering-Environmental & Water Resources Engineering	18	15
3	Civil Engineering-Geotechnical Engineering	18	11
4	Civil Engineering-Structural Engineering	18	17
5	Computer Engineering-Computer Engineering	18	17
6	Computer Engineering-Information Security	24	22
7	Electrical Engineering-Embedded Control Systems	16	15
8	Electrical Engineering-Power Electronics and Power Systems	18	17
9	Electrical Engineering- Power Electronics and Machine Drives	22	20
10	Electronics Engineering-Digital System	17	16
11	Electronics and Telecommunication Engineering-Signal Processing	18	17
12	Electronics Engineering -VLSI and Embedded System	18	16
13	Electronics and Telecommunication Engineering-Wired and Wireless Communication	18	16



P. G. SPECIALIZATION

Sr. No.	Branch Name-Specialization	Admitted	Pass out
14	Instrumentation and Control Engineering-Biomedical Instrumentation	11	11
15	Instrumentation and Control Engineering-Process Instrumentation	17	17
16	Automotive Technology	36	32
17	Mechanical Engineering-Design Engineering	18	15
18	Mechanical Engineering-Thermal Engineering	18	14
19	Metallurgical Engineering- Materials Engineering	18	10
20	Metallurgical Engineering-Process Metallurgy	17	13
21	Production Engineering-Manufacturing Engineering and Automation	18	17
22	Mechatronics	18	14
23	Project Management	16	16
24	Town and Country Planning	30	28
	Total	458	397



Institute Level Pass Out Student List

U.G. Students List
P. G. Students List



HONORS COURSES

Sr. No.	Branch Name	Register Students Sem V	Eligible to be Continue Next Course Sem VI	Eligible to be Continue Next Course Sem VII	Successfully Completed Course
1	Civil Engineering	17	15	15	15
2	Civil Engineering -Structure	18	14	13	8
3	Computer & Information Technology	88	63	38	36
4	Electrical Engineering	12	3	3	2
5	Instrumentation & Control Engineering	22	19	8	6
6	Mechanical Engineering -Design Stream	14	10	9	5
7	Mechanical Engineering -Thermal Stream	25	17	13	9
8	Metallurgical Engineering	36	15	9	9
10	Production Engineering (Sandwich) - Manufacturing System Engineering	18	12	11	9
11	Production Engineering (Sandwich)- Mechatronics	15	14	3	3
	Total		182	122	102 (38.20%)



MINOR COURSES

Sr. No	Branch Name	Register Students Sem V	Eligible to be Continue Next Course Sem VI	Eligible to be Continue Next Course Sem VII	Successfully Completed Course
1	Civil Engineering	15	14	13	12
2	Computer & Information Technology	80	52	44	38
3	Electrical Engineering- Minor in Renewable Energy	41	25	14	14
4	Electronics and Telecommunication Engineering	22	16	9	7
5	Instrumentation & Control Engineering	21	14	14	9
6	Mathematics -Financial Engineering	85	61	53	44
	Total	264	182	147	123 (46.59%)





